# 219W-03 Jacket-style Cardigan



### **Suggested yarn:**

- Pierrot Yarns Koti [92% wool, 8% mohair; 75 yds/69m per 2.8 oz./80g skein]; color #01 lavender gray, 8 skeins [595g]
- Pierrot Yarns Macon [70% alpaca, 30% nylon; 80 yds/73m per 0.9 oz./25g skein]; color #26 gray, 8 skeins [190g]

### Tools/Notions:

• 10.0mm (US 15) and 12.0mm (US 17) knitting needles or sizes necessary to achieve gauge

### **Finished measurements:**

- center back neck-to-cuff 72cm/28.3"
- back length 63cm/24.8"

## Gauge (10cm/4" square):

- stockinette stitch: 8.5 sts and 11 rows
- garter stitch: 8 sts and 13 rows

Gauge may vary according to individual knitting style. Change needle size if necessary to achieve gauge. Alternatively, rework pattern with your own gauge measurements.

### **Summary**

\*Note: Entire garment worked with 2 strands of yarn held together (1 strand of Koti and 1 strand of Macon).

Body & sleeves: Cast on with long-tail cast-on method. Work in k1p1 ribbing, then continue in st st. Bind off sleeve stitches.

**Collar & front bands:** Cast on with long-tail cast-on method; work right collar (starting from center back) and right front band in garter stitch. Bind off. Pick up stitches from cast-on edge; work left collar and left front band as you did for right collar and right front band.

**Finishing:** Seam shoulders with crochet slip stitch seam. Seam sleeves to body with crochet slip stitch seam, but seam underarm gusset with stitches-to-rows mattress stitch. Seam sides and sleeves with mattress stitch (one continuous seam per side of body/arm). Seam collar/front band piece to body of garment using crochet slip stitch seam and mattress stitch (see finishing schematic for details).

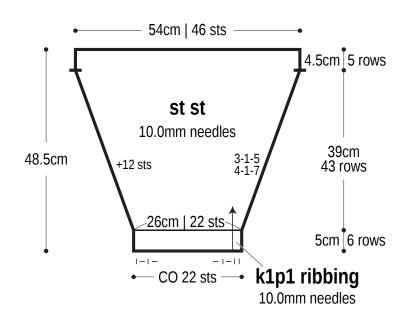
#### Abbreviations:

BO = bind off CO = cast on k = k knit p = purl PU = pick up RE = row(s) even st st = stockinette stitch #-#+# = rows-stitches-times

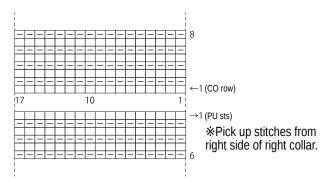
### **Right front** Back \*Reverse shaping for left front. • 12cm 10 sts 23cm 20 sts 12cm 10 sts 12cm 10 sts 27cm 30 rows st st BO 4 BO 4 BO 4 \12cm/ 10 sts 47cm | 40 sts 63cm st st st st 33cm 36 rows 10.0mm 10.0mm needles needles -2 sts 16.5cm 14 sts -3 sts 56cm | 48 sts 3cm 14 rows 11-1-CO 16 sts k1p1 ribbing CO 51 sts

10.0mm needles

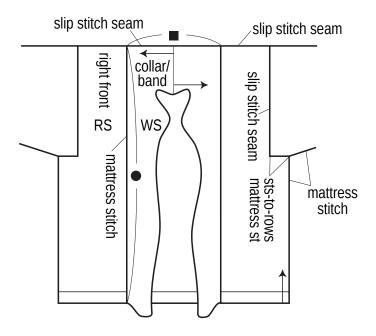
# **Sleeve**



# Collar



# **Finishing**



# **Collar & front band**

