210-1 Openwork Camisole

© Pierrot Yarns (Gosyo Co., Ltd.). Translation by Linda Lanz.



Materials

- Pierrot Yarns Tsubaki Cotton [100% cotton; 90 yds/ 82m per 1.41 oz./ 40g skein];
 - o kids' size: color #02 cherry blossom; 7 skeins [270g]
 - o ladies' size: color #08 dark brown; 10 skeins [400g]
- 2.5mm (US B or C) and 3.0mm (US C or D) crochet hooks or sizes necessary to achieve gauge

Gauge

- pattern stitch A (smaller hook): 20 sts and 11 rows = 10cm/4" square
- pattern stitch B (larger hook): 1 pattern repeat = 8.5cm/3.3" wide and 7.5 rows = 10cm/4" tall

Finished measurements

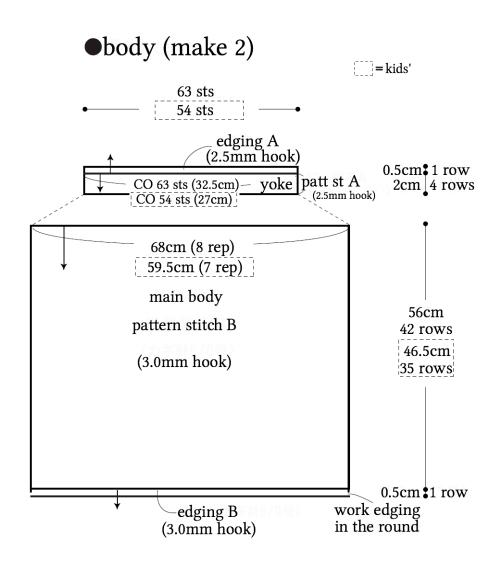
- kids' size: length 61cm/24.0"
- ladies' size: length 71.5cm/28.1"

Crochet Tips

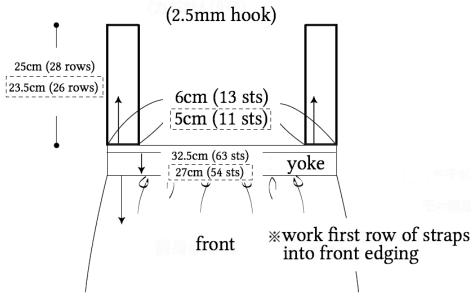
Body: Chain to cast on; work first row in bottom loops of chain. Crochet yoke in pattern stitch A. With larger hook, crochet in pattern stitch B downward from edge of yoke. Work one row of edging A into foundation row. Working into edging on front, crochet shoulder straps.

Finishing: Seam sides with slip stitch until stopping point marked on finishing schematic. Whipstitch ends of shoulder straps to back yoke. Work 1 round of edging B around hem.

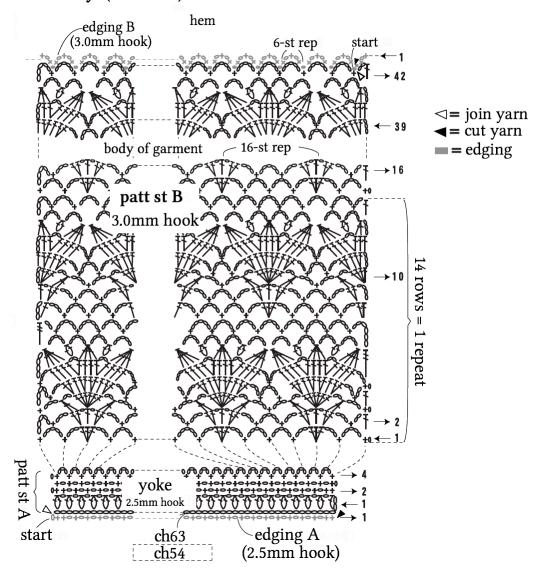
Abbreviations: rep = repeat(s)



• shoulder straps (pattern stitch C)



●body (make 2)



•shoulder straps

